



# IMS Booking system User guide

# **About this program**

The program is used to manage bookings, collating all the required paperwork and data to allow council to manage clashes and approve bookings.

### Table of Contents

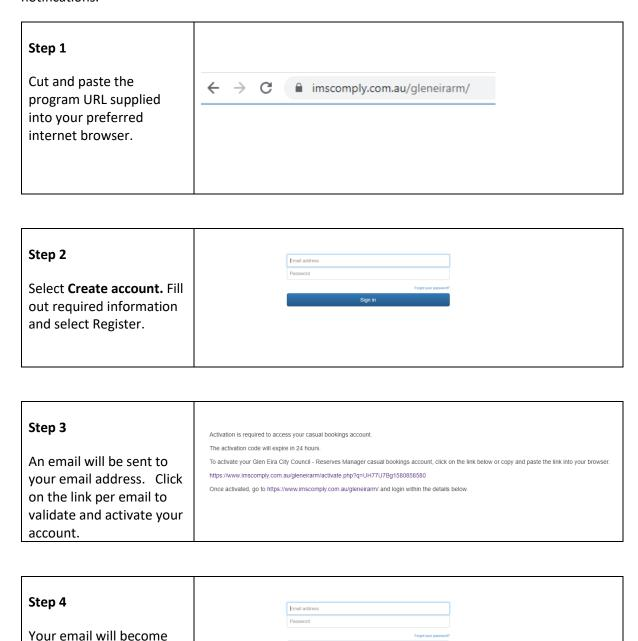
About this program	2
Logging on	
Update your contact details	4
Casual bookings	Error! Bookmark not defined.
Completing an application for casual use	4
Once your application is submitted	6

## Logging on

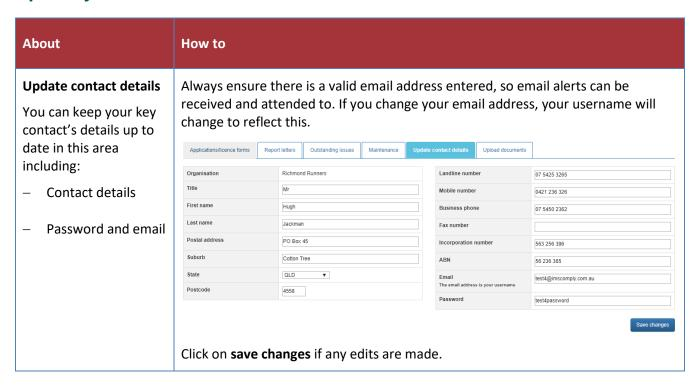
your username, select a password and **sign in**.

This program is cloud based and can be accessed from any computer or device with internet connection. You will need to set up an account with your unique username and password.

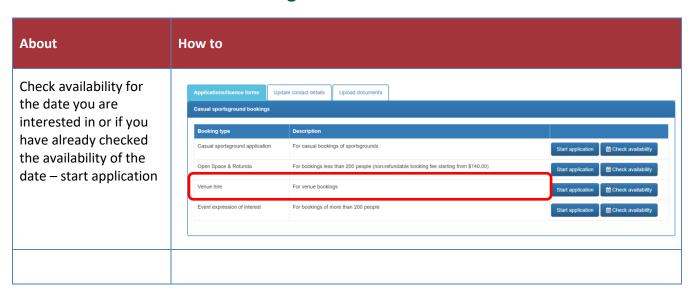
**Tip**: Save <u>www.imscomply.com.au</u> in your email system as "not junk" to ensure you receive these notifications.

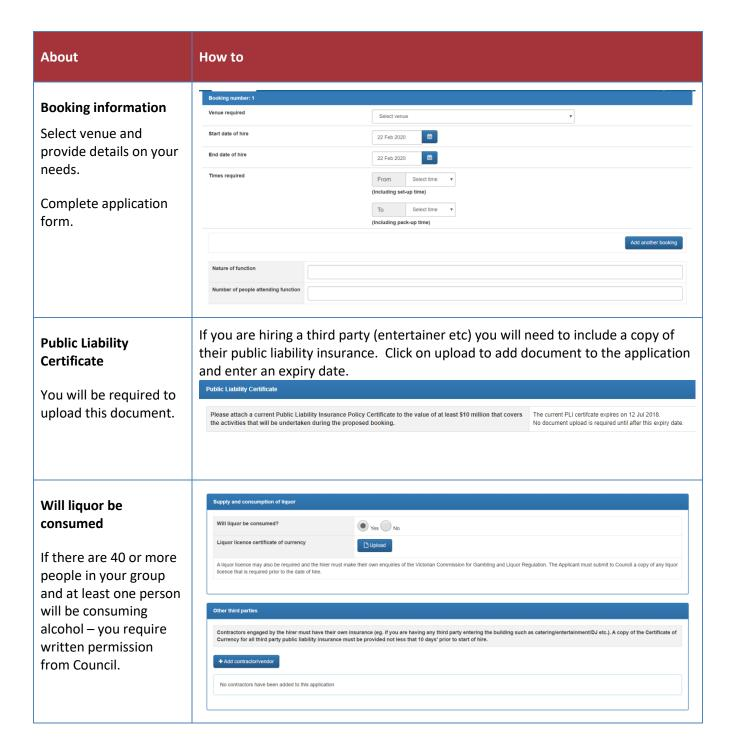


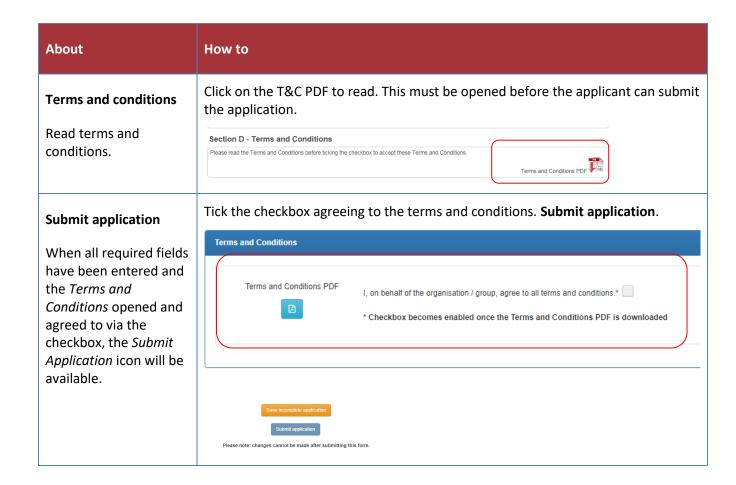
### **Update your contact details**



# **Venue – Function room booking**







### Once your application is submitted

Council will receive your application and either approve your booking, reset your application to make changes, or reject your booking. You will be notified by email and can view the status of your application in the **Applications/licence forms** tab. An invoice will be sent for payment to secure the booking.

If you have any further queries, please contact the Venue Bookings Officer on <a href="mailto:venues@gleneira.vic.gov.au">venues@gleneira.vic.gov.au</a> or 9524 3333.